

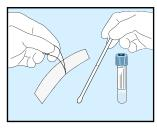
Dear Madam, Sir

Thank you for choosing Zoolyx - VHL Genetics. Here we explain how to take and submit samples for genetic testing.

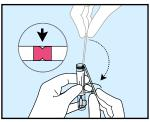
## Step 1. Sampling

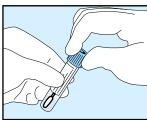
A vet of your choice identifies and samples the animal using the swab included in the kit.

Unless stated otherwise, **take 1 sample per animal.** No other devices than included will be accepted.









- 1. For best results it is advised to prevent the animal from feeding during 30 minutes before sampling or wash its mouth with some water.
- 2. Handle **one animal at a time**. Unpack the swab and tube. Don't touch the tip.
- 3. Collect saliva **for 30 seconds** by moving the swab and mopping saliva where it naturally pools (in the cheek pouch and under the tongue). Don't let the animal chew on the swab.
- 4. Uncap the tube without spilling the liquid. Insert the swab in the tube without touching the tip. Bend the **shaft to break it off** at the colored breakpoint. If needed gently rotate to complete the breakage.
- 5. Discard the broken handle. Recap the tube firmly, do not shake.
- 6. Attach a **chipID barcode label** on the tube (in line with the tube, not all round) and on the form. You can also write the chipID by hand on the form but watch out for errors.





## Step 2. Shipment

Put all samples in the plastic bag and seal it, insert the form in the bag's document pouch;

A. If you have chosen for shipment with retour



- Put the sealed plastic bag in the retour envelope;
- Attach the retour label on the envelope. NO STAMP REQUIRED;
- Take note of the shipment number. You can use it to track the package via track.bpost.be;
- Submit the package at the postal office or mail box.
- B. If you have NOT chosen for shipment with retour
  - B1. You return the samples on your own expense and in a manner of your own choice

OR

OR

- Put the sealed plastic bag in a padded envelope;
  Return address: Zoolyx, Groeneweg 17, B-9320 Aalst
- B2. The sample bag will be collected at your vet's clinic/practice (BELGIUM ONLY)
  - Leave the sealed sample bag with your vet;
  - Your vet arranges a pickup at his clinic/practice via www.zoolyx.be or 053/72.90.20.

Questions? Don't hesitate to contact us.